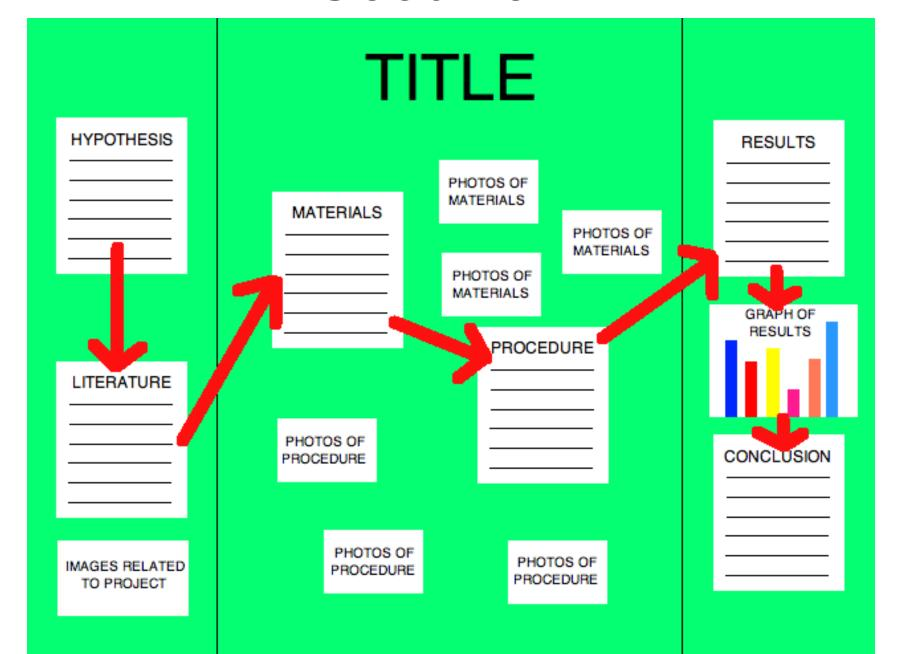
# Science Fair Display Tips

http://sciencefair.math.iit.edu/

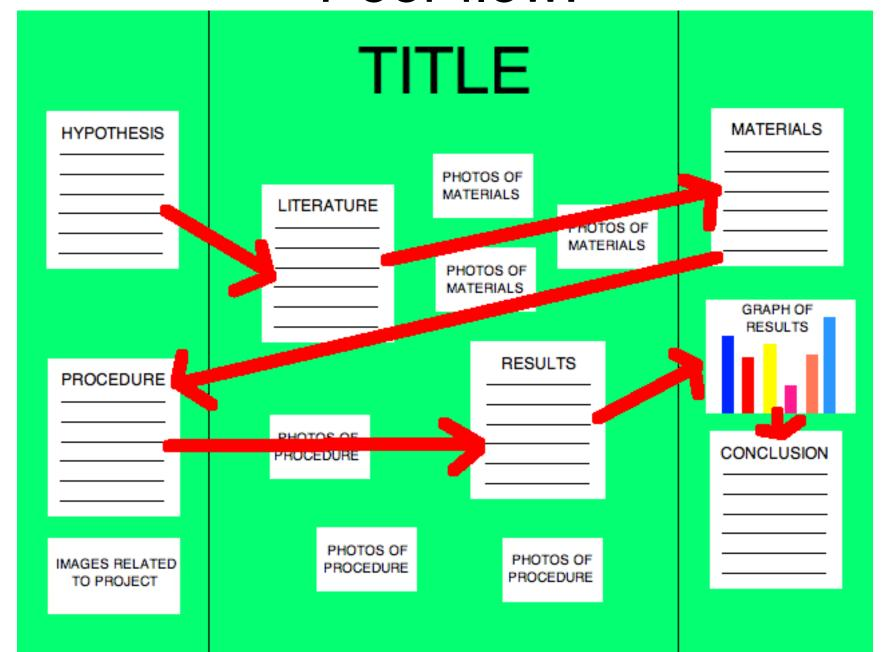
## **Text Layout and Flow**

- The layout and flow of text is vital in getting the information across in a meaningful way.
- English is read from left to right, top to bottom. So should the layout of the text.

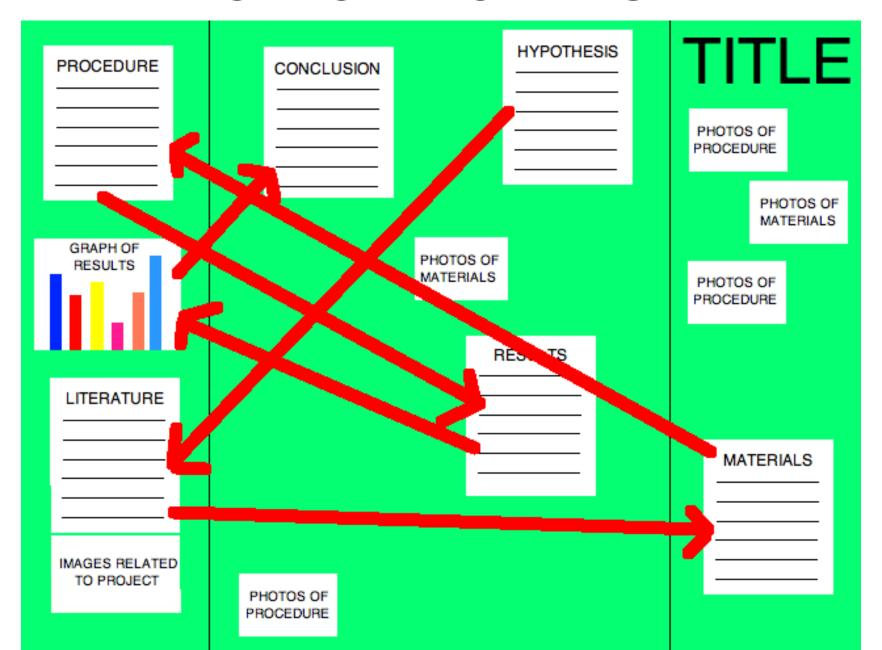
#### Good flow!!!



### Poor flow!



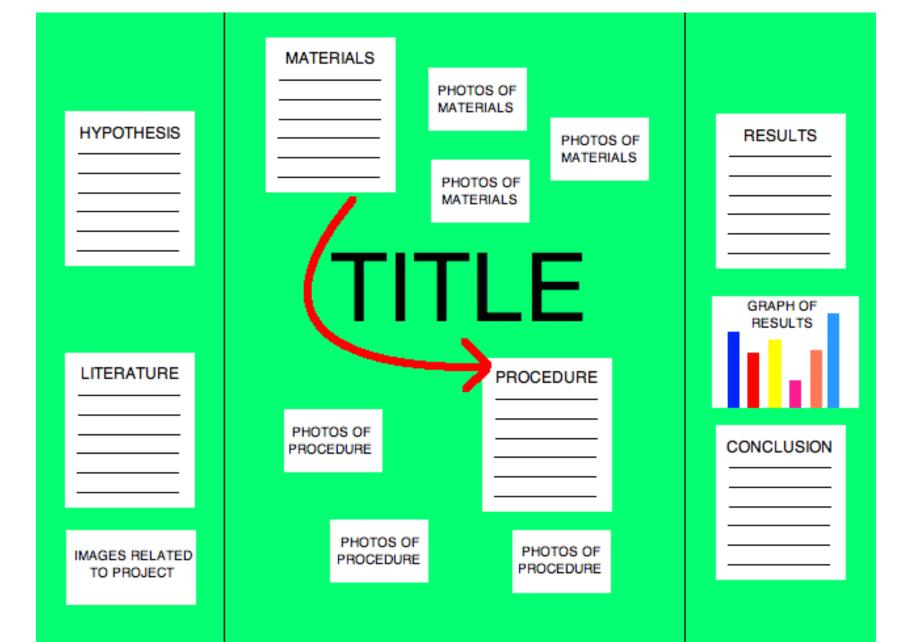
### DO NOT DO THIS!!!



# **Project Titles**

- People have to know what the project is about.
- Get people's attention! Use letters large enough to be seen from 30-40 feet away.
- Make the title look professional
- The title should be centered at the top of the board.

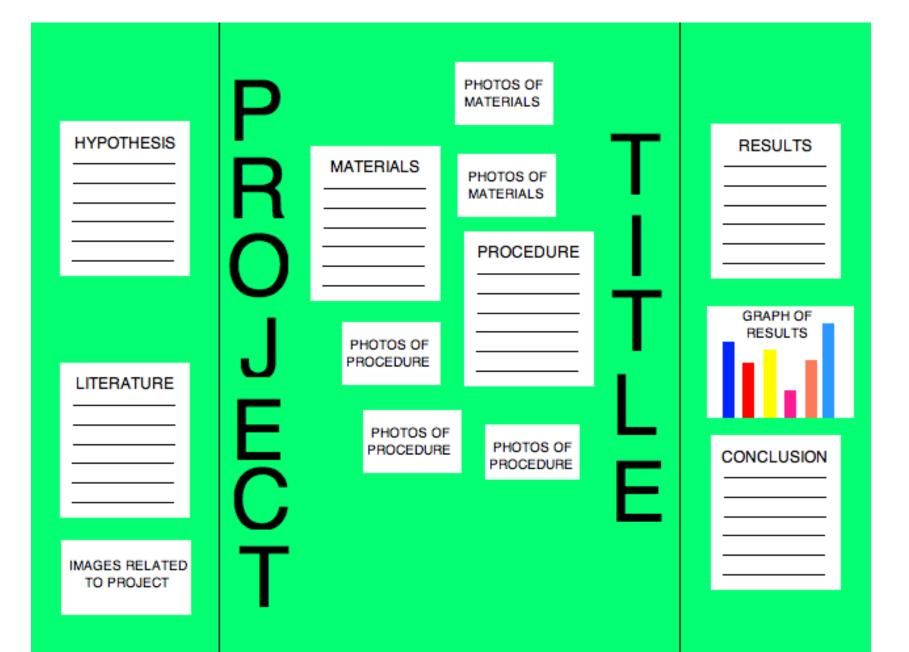
#### Not in the middle!



#### Not at the bottom!



#### Not vertical!



# JUUUUST RIGHT!

	TITLE	
HYPOTHESIS		RESULTS
	PHOTOS OF MATERIALS	
	MATERIALS  PHOTOS OF MATERIALS	
	PHOTOS OF MATERIALS	
	PROCEDURE	GRAPH OF RESULTS
LITERATURE		
	PHOTOS OF PROCEDURE	CONCLUSION
IMAGES RELATED TO PROJECT	PHOTOS OF PHOTOS OF PROCEDURE	

### Balance Text, Pictures, Space

- Avoid textwall!!!
- Posters should be summaries, not a novel!
- Use bulleted lists
- Big font (at least size 18 font)
- Don't have too much or too little whitespace
- Avoid having one area with all picture or all text
- Pictures & graphs are vital!
- Pictures and graphs shouldn't cover more than 50% of the board

以上内容仅为本文档的试下载部分,为可阅读页数的一半内容。如要下载或阅读全文,请访问: <a href="https://d.book118.com/195311314132011333">https://d.book118.com/195311314132011333</a>