INDUSTRIES & MARKETS

Women's National Basketball Association



Table of Contents

01 Overview

Most popular women's sports in the U.S. 2024
Most popular women's sports leagues in the U.S. 2023
Revenue of the WNBA 2022-2023
Share of WNBA players 2023, by ethnicity
Head coaches in the WNBA 2004-2023, by gender
Share of WNBA team presidents 2012-2023, by gender
Female employees in the WNBA 2009-2023
WNBA Instagram followers as of 2024, by team

02 Fan interest

Public interest in WNBA in the U.S. 2023, by gender
Public interest in WNBA in the U.S. 2023, by age
WNBA regular season TV viewers 2023
WNBA Finals TV viewership 2023
WNBA Draft TV viewers in the U.S. 2024

03 Attendance

WNBA average regular season attendance 1997-2023 Regular season attendance WNBA games 2023 Highest WNBA attendances 2023

21
22
<u>24</u>
25
<u>26</u>
<u>27</u>
<u>28</u>
<u>29</u>
<u>30</u>
<u>32</u>
<u>33</u>
<u>34</u>
<u>35</u>
<u>36</u>
<u>37</u>

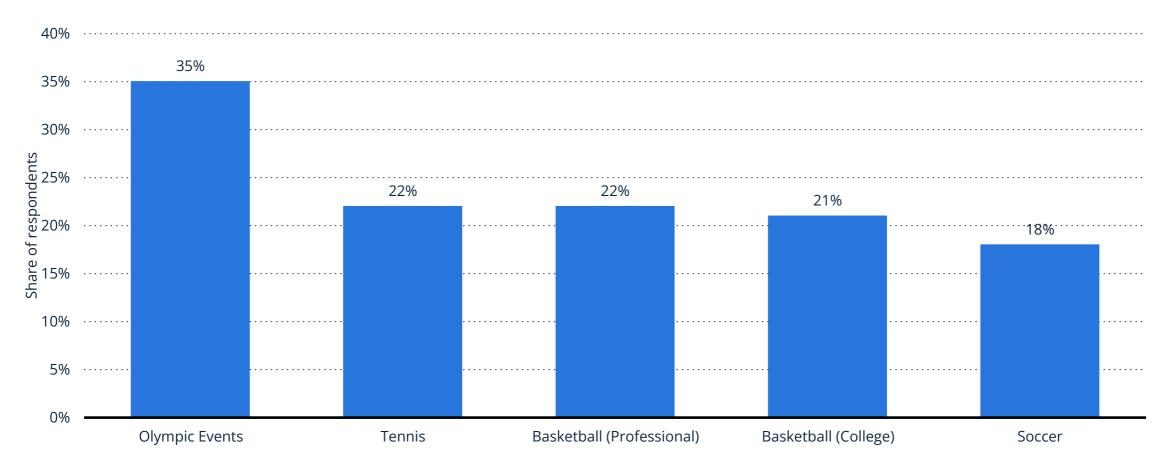


CHAPTER 01

Overview

Most watched women's live sports in the United States as of January 2024

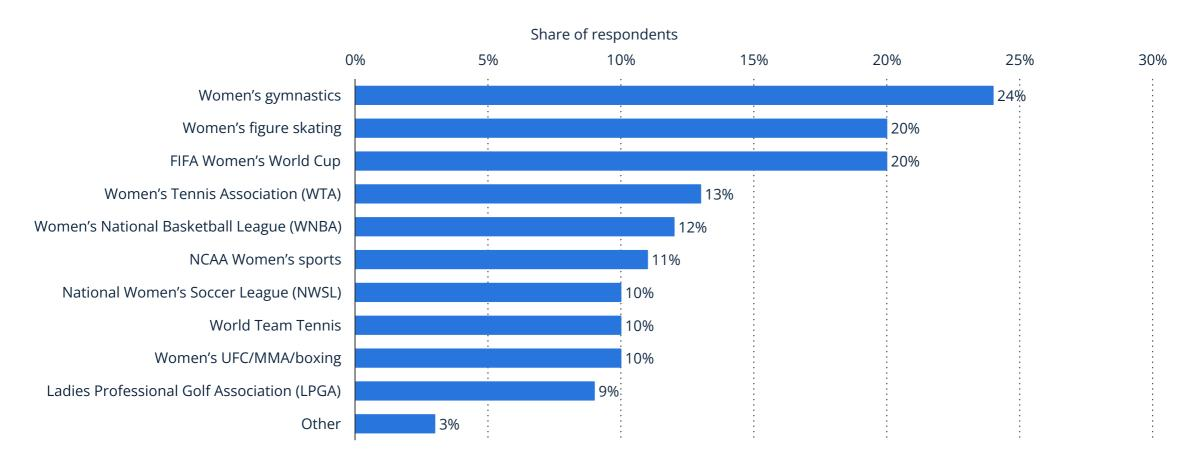
Most popular women's sports in the U.S. 2024





Most popular women's professional sports leagues and competitions in the United States as of February 2023

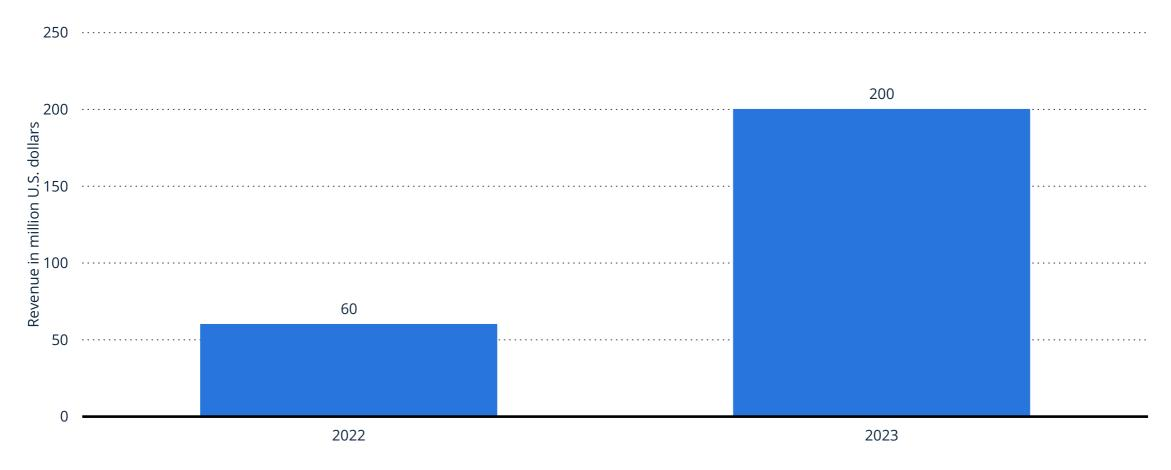
Most popular women's sports leagues in the U.S. 2023





Estimated revenue of the Women's National Basketball Association (WNBA) in the United States in 2022 and 2023 (in million U.S. dollars)

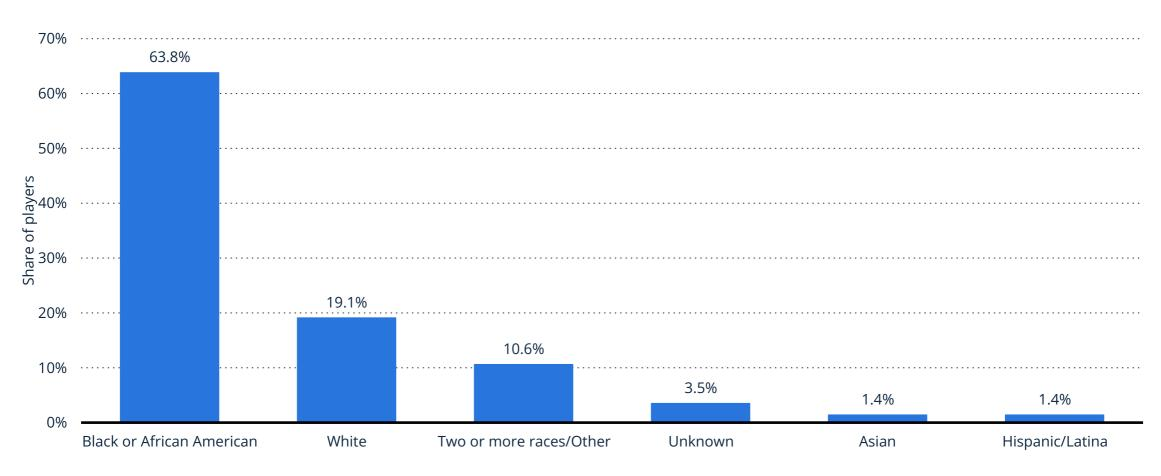
Revenue of the WNBA 2022-2023





Share of players in the Women's National Basketball Association (WNBA) in 2023, by ethnicity

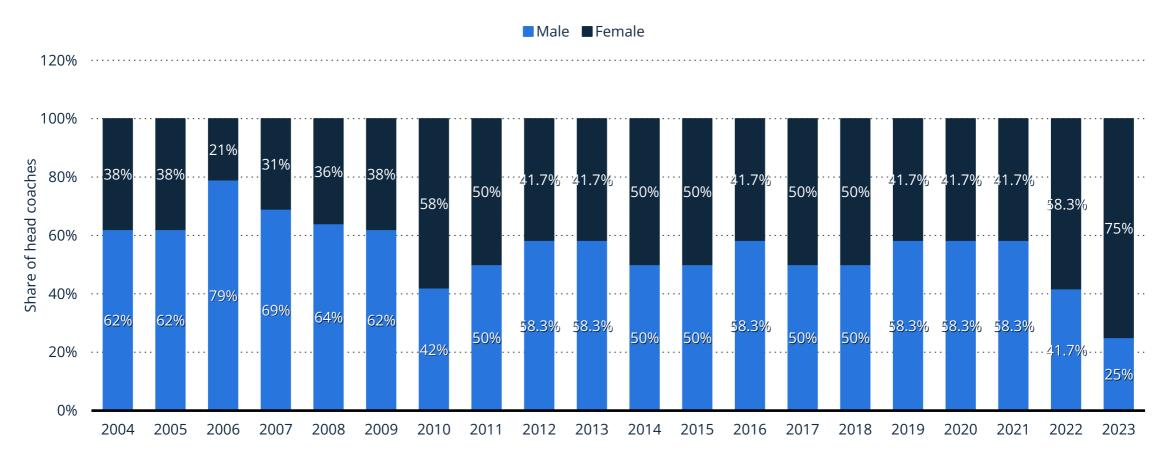
Share of WNBA players 2023, by ethnicity





Share of head coaches in the Women's National Basketball Association (WNBA) from 2004 to 2023, by gender

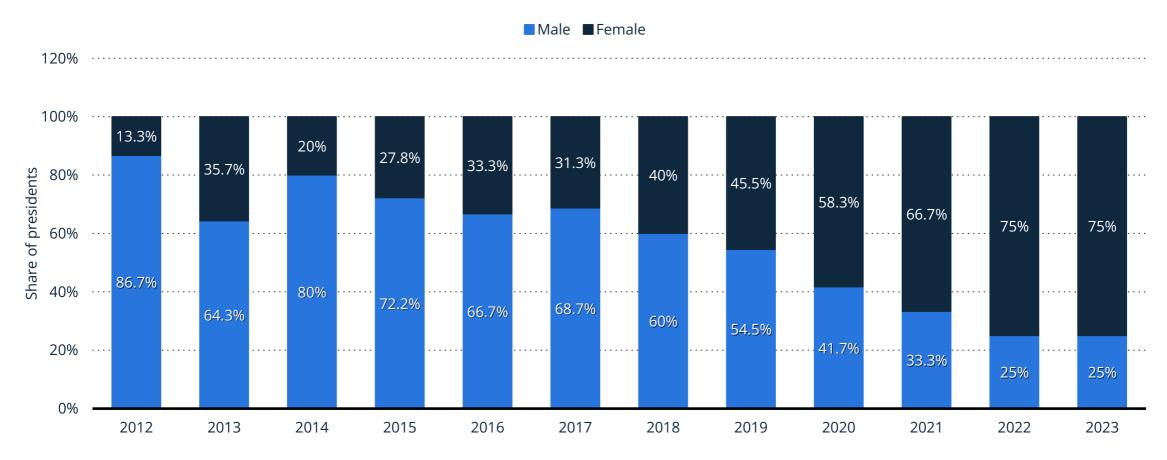
Head coaches in the WNBA 2004-2023, by gender





Share of team CEO/presidents in the WNBA from 2012 to 2023, by gender

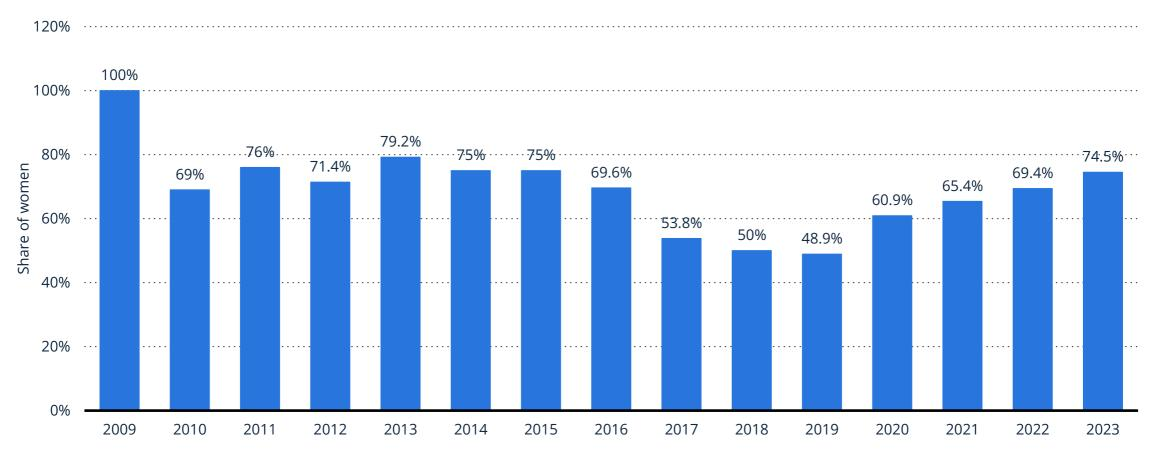
Share of WNBA team presidents 2012-2023, by gender





Share of women employed in the Women's National Basketball Association (WNBA) League Office from 2009 to 2023

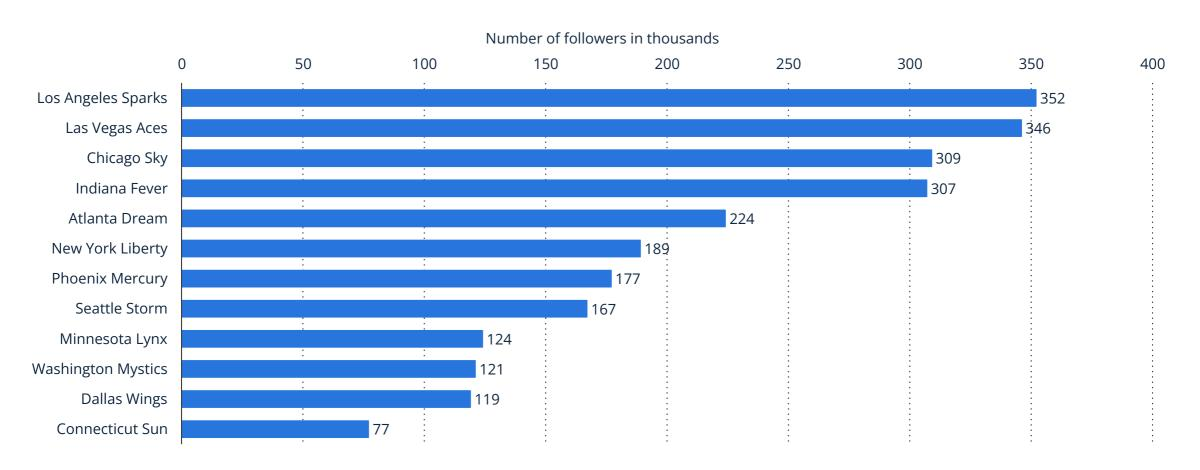
Female employees in the WNBA 2009-2023





Number of Instagram followers of WNBA teams as of April 2024, by team (in 1,000s)

WNBA Instagram followers as of 2024, by team



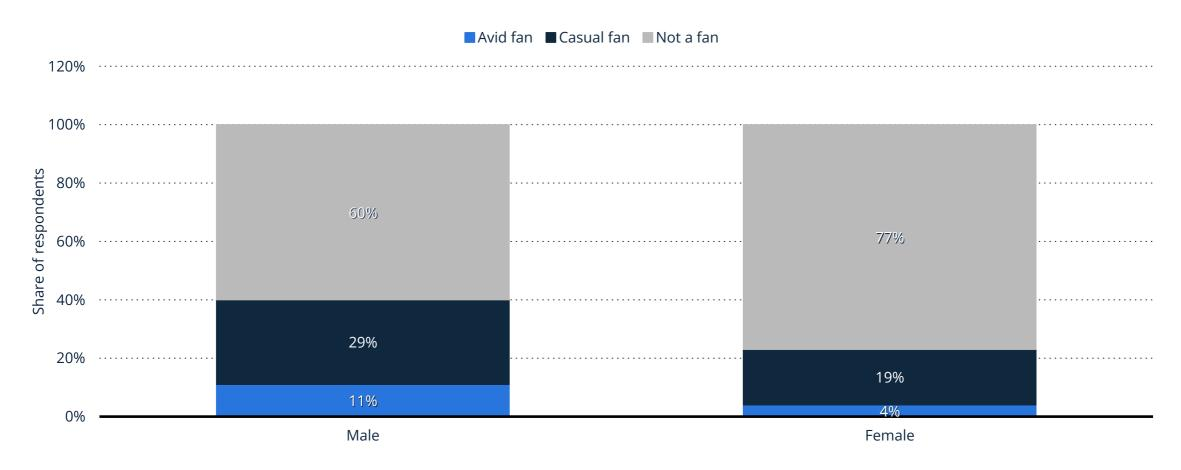


CHAPTER 02

Fan interest

Level of interest in WNBA in the United States as of March 2023, by gender

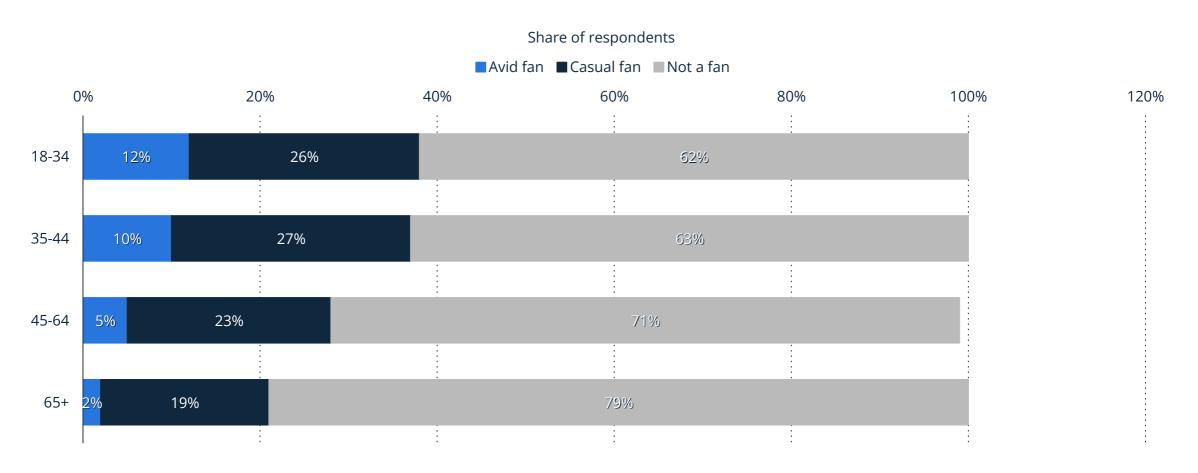
Public interest in WNBA in the U.S. 2023, by gender





Level of interest in WNBA in the United States as of March 2023, by age

Public interest in WNBA in the U.S. 2023, by age

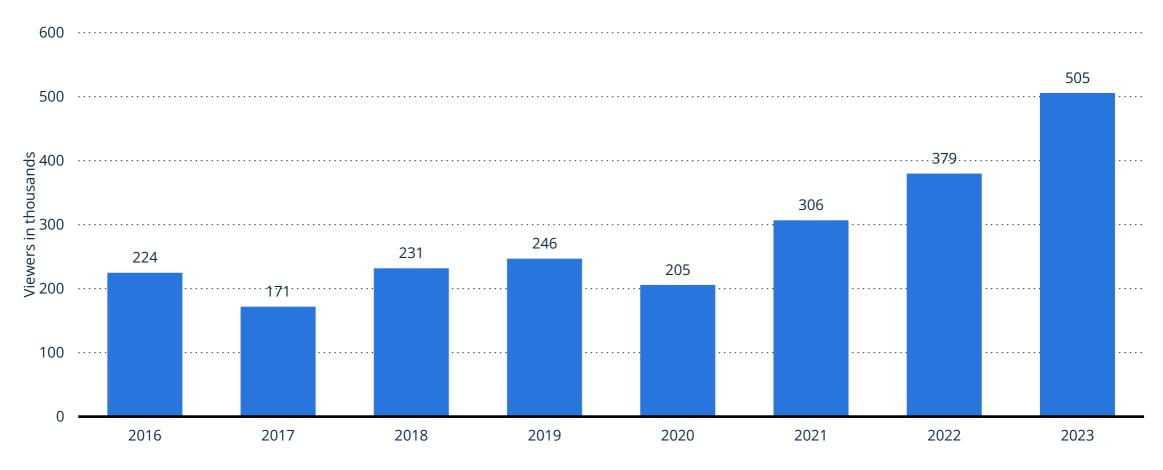




Source(s): Morning Consult

Average TV viewership of the WNBA regular season from 2016 to 2023 (in 1,000s)

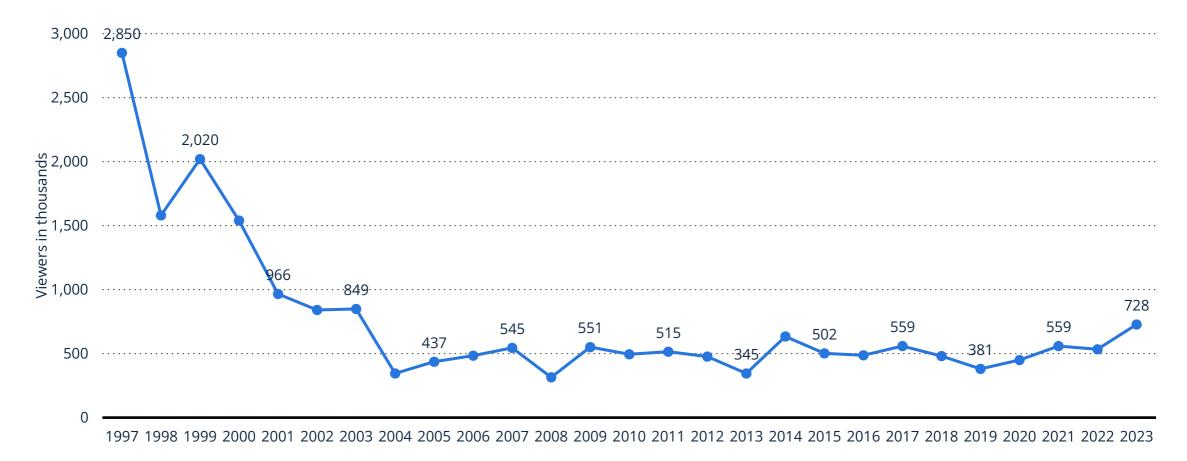
WNBA regular season TV viewers 2023





Number of TV viewers of the WNBA Finals from 1997 to 2023 (in 1,000s)

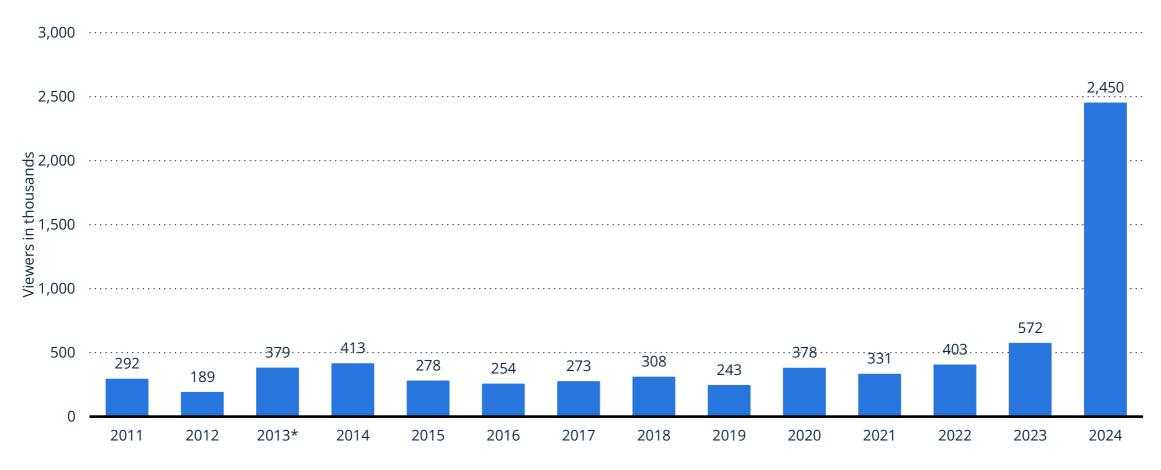
WNBA Finals TV viewership 2023





Number of viewers of the WNBA Draft in the United States from 2011 to 2024 (in 1,000s)

WNBA Draft TV viewers in the U.S. 2024





Source(s): Nielsen; Sportico

CHAPTER 03

Attendance

Women's National Basketball Association (WNBA) average regular season attendance from 1997 to 2023

WNBA average regular season attendance 1997-2023





以上内容仅为本文档的试下载部分,为可阅读页数的一半内容。如要下载或阅读全文,请访问: https://d.book118.com/53800011713
5006072