
# English PPT Tulip Demonstration Teaching





- Introduction
- Basic knowledge of English PPT
- Tulip Demonstration Teaching
   Example
- Student interaction session
- Summary and Outlook
- References

# 01 Introduction





## **Theme Introduction**





Flip English Learning



#### **Background**

Tulips are a popular flower in the Netherlands, and the Dutch are known for their love of Tulips This theme is designed to introduce students to the beauty of tutorials and English language learning



#### **Objectives**

To provide students with an enjoyable and immersive English learning experience through the theme of tutorials



# Teaching objectives

Enable students to learn and practice English vocabulary related to tutorials





Develop students' reading and comprehension skills through reading texts about tutorials

Simulate students' interest in English language learning through the theme of tutorials





Help students understand and recommend the beauty of nature and Dutch culture

# D2 Basic knowledge of English PPT





# The basic composition of PPT

#### Title slide

Contains the title of the presentation, the name of the speaker, and the date



# 

#### **Content slides**

Contains the detailed information and explanations related to the topic

#### **Outline slide**

Provides an overview of the main points to be covered in the presentation

#### **Conclusion slide**

Summarize the key points and provide an opportunity for Q&A



# **Common elements of English PPT**



#### **Text**

Clear and reason text that supports the topic and is easy to read

#### Sound

Background music or sound effects can be used to enhance the presentation

#### **Visuals**

Graphics, images, and tables that complete the text and enhance understanding

#### **Interaction**

Use of balls, Q&A, or other interactive elements to engage the audience




## How to design an effective English PPT

#### **Start with a clear objective**

Determine the purpose of your presentation and target audience

#### Keep it simple

Average clutch and use a clean, excluded design



#### **Use visuals effectively**

Graphics, images, and videos can enhance understanding and retention

### **Practice your delivery**

Time yourself and practice delivering your presentation to ensure it flows smoothly

# Tulip Demonstration Teaching Example





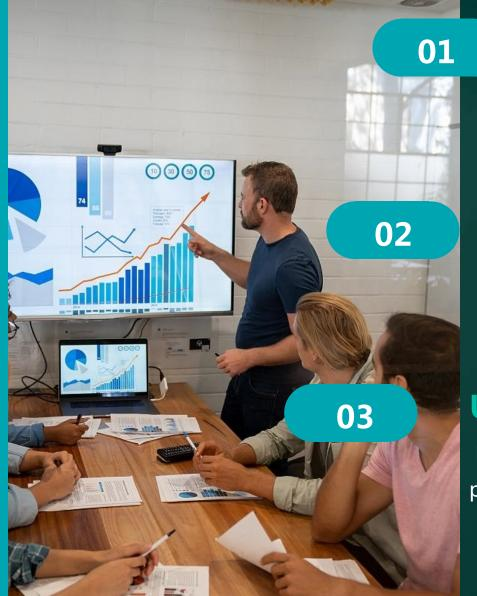
# **Introduction to Tulip Background**

Tulip is a kind of flower that is popular for its beauty and diversity It is a symbol of elegance and grace, and is often used in weddings, parties, and other cases

The origin of the tutorial can be traced back to Turkey in the 17th century It was first introduced to Europe and because popular in the 18th century Nowadays, tutorials are widely planned all over the world, bringing beauty and joy to people's lives



# **Tulip Presentation Design**



## **Use high quality images**

Selecting high resolution images of tubes in different colors and variations can enhance the visual impact of the presentation

#### Add animations and transitions

Animations and transitions can make the presentation more dynamic and interesting, attracting the audience's attention

## Use appropriate background music

Background music can create a suitable atmosphere for the presentation, enhancing the emotional impact

以上内容仅为本文档的试下载部分,为可阅读页数的一半内容。如要下载或阅读全文,请访问: <a href="https://d.book118.com/538130125006006052">https://d.book118.com/538130125006006052</a>