INDUSTRIES & MARKETS

Cafes and coffee shops in the United Kingdom



Table of Contents

01 Industry overview	Hot beverage consumption outside the home in the United Kingdom (UK) 2006-2022
Branded coffee shop market value in the UK 2015-2023	Tea consumption outside the home in the United Kingdom (UK) 2006-2021/22
Consumer expenditure on restaurants and cafés in the UK 2000-2022	O4 Coffee consumption outside the home in the United Kingdom (UK) 2006-2022
Expenditure on coffee, tea and cocoa in the United Kingdom 2005-2022	Offee consumption outside home in the United Kingdom 2006-2021/22, by type
Cafe & coffee shop business count in the UK 2022-2023	<u>06</u>
Number of branded coffee shop outlets in the UK 2023-2024, by focus	<u>07</u>
Major coffee importing countries worldwide 2023	08
Leading tea importers worldwide 2022	09
02 Key players	
Selected leading coffee shop chains in the UK 2021-2024, by units	11
Leading coffee shop and sandwich bars in Great Britain 2018-2021, by usage	12
Revenue of leading coffee shop chains in the UK 2022	<u>13</u>
Carbon footprint of Costa Limited in the UK 2021-2022	14
Carbon footprint of the Caffé Nero Group Holdings Ltd in the UK 2021-2022	<u>15</u>
Caffeine content of coffees at the leading coffee shop chains in the UK 2023, by type	<u>16</u>
03 Consumers	
Coffee shop and sandwich bar usage in Great Britain 2015-2022	<u>18</u>
Great Britain: frequency of adults buying food and drink at cafes in 2019-2024	19
Coffee shop and sandwich bar usage in Great Britain 2021, by time of day	20

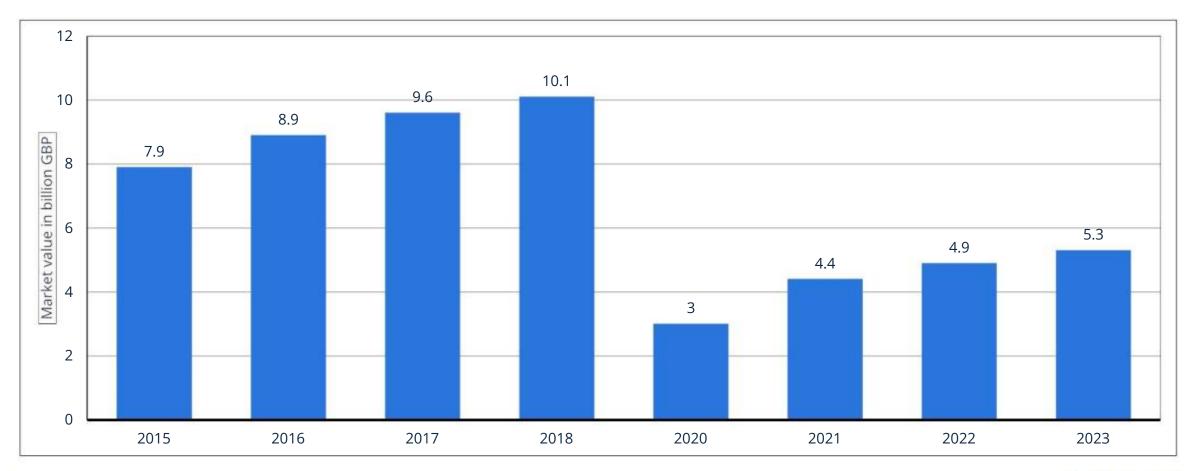


CHAPTER 01

Industry overview

Estimated value of the branded coffee shop market in the United Kingdom from 2015 to 2023 (in billion GBP)

Branded coffee shop market value in the UK 2015-2023

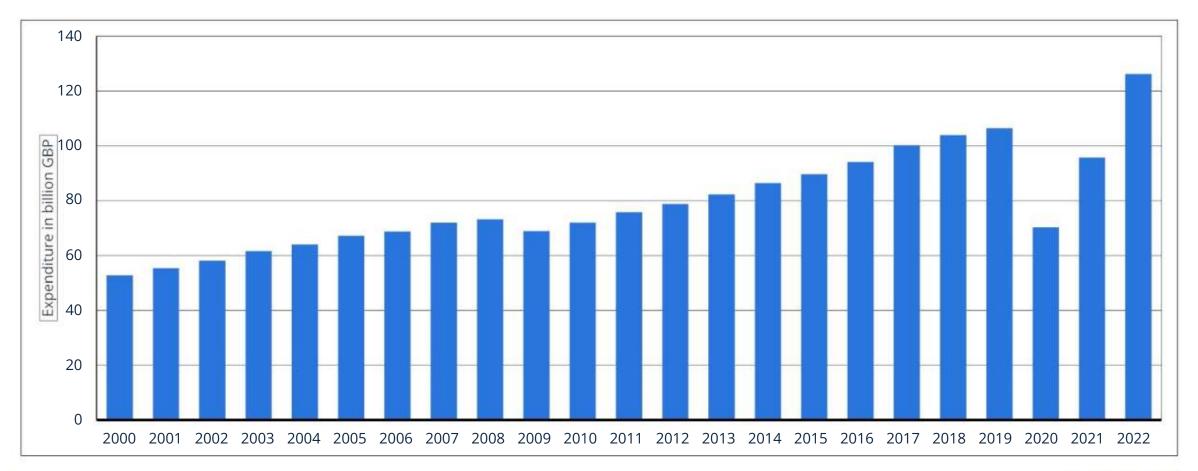




Source(s): Allegra World Coffee Portal

Consumer spending on restaurants and cafés in the United Kingdom (UK) from 2000 to 2022 (in billion GBP)

Consumer expenditure on restaurants and cafés in the UK 2000-2022

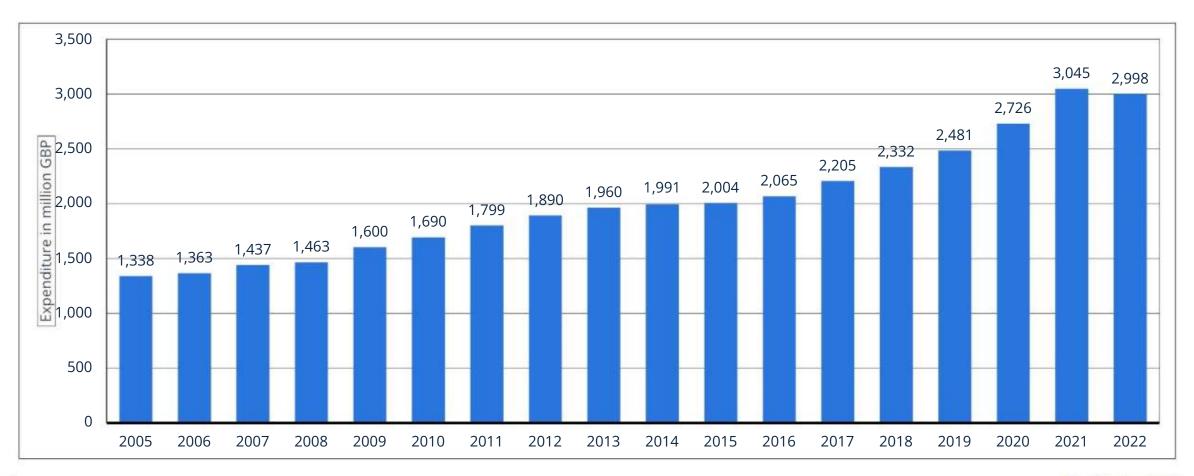




Source(s): Office for National Statistics (UK)

Consumer spending on coffee, tea and cocoa in the United Kingdom from 2005 to 2022 (in million GBP)*

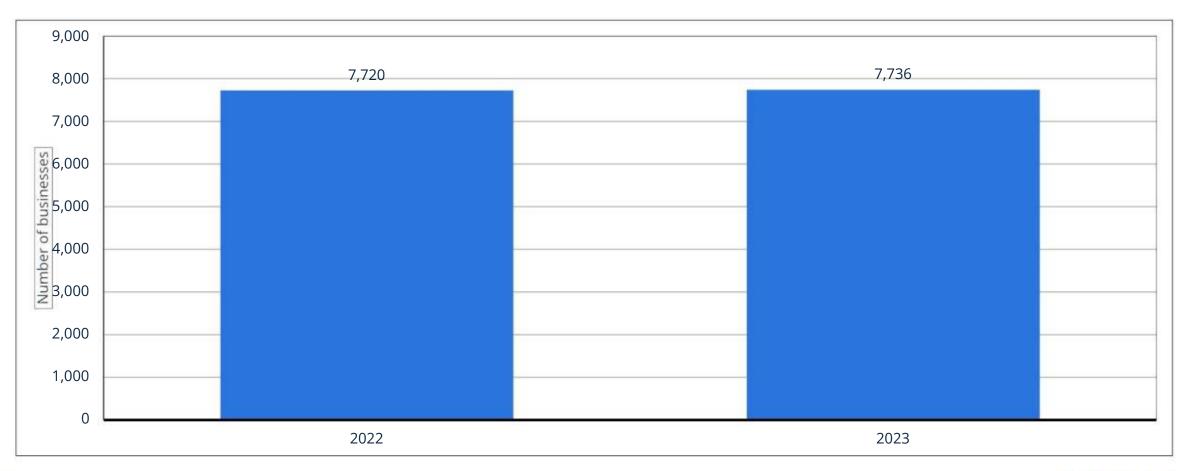
Expenditure on coffee, tea and cocoa in the United Kingdom 2005-2022





Number of businesses in the cafe and coffee shop sector in the United Kingdom in 2022 and 2023

Cafe & coffee shop business count in the UK 2022-2023

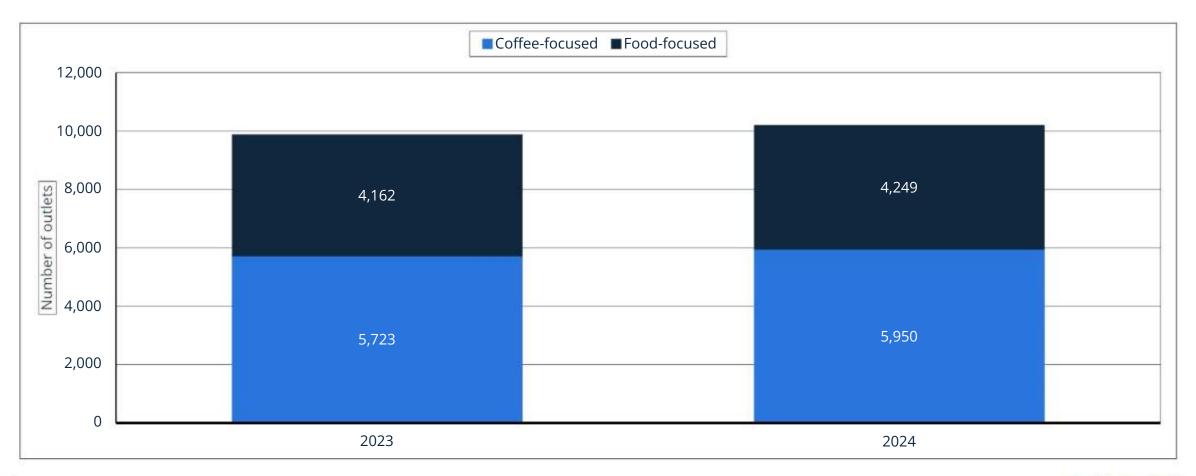




Source(s): IBISWorld

Estimated number of branded coffee shop outlets in the United Kingdom in 2023 and 2024, by focus

Number of branded coffee shop outlets in the UK 2023-2024, by focus

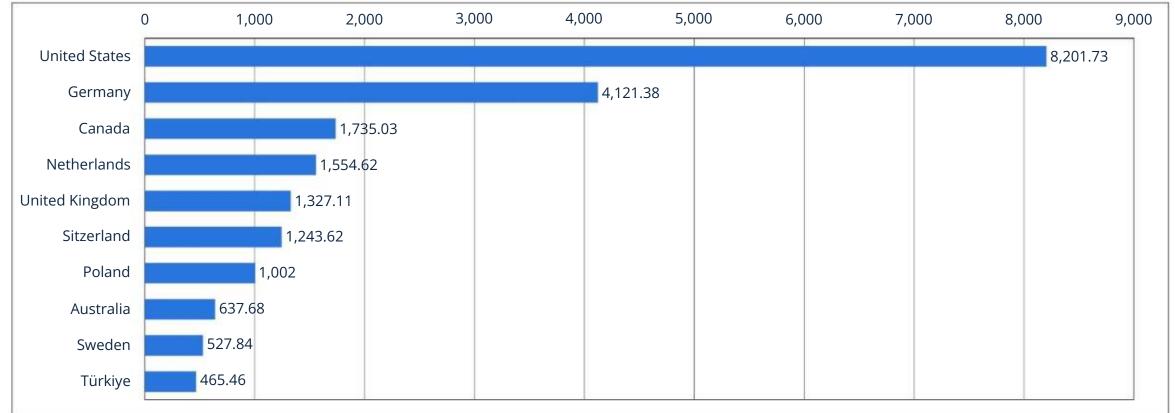




Leading coffee importing countries worldwide in 2023 (in million U.S. dollars)

Major coffee importing countries worldwide 2023





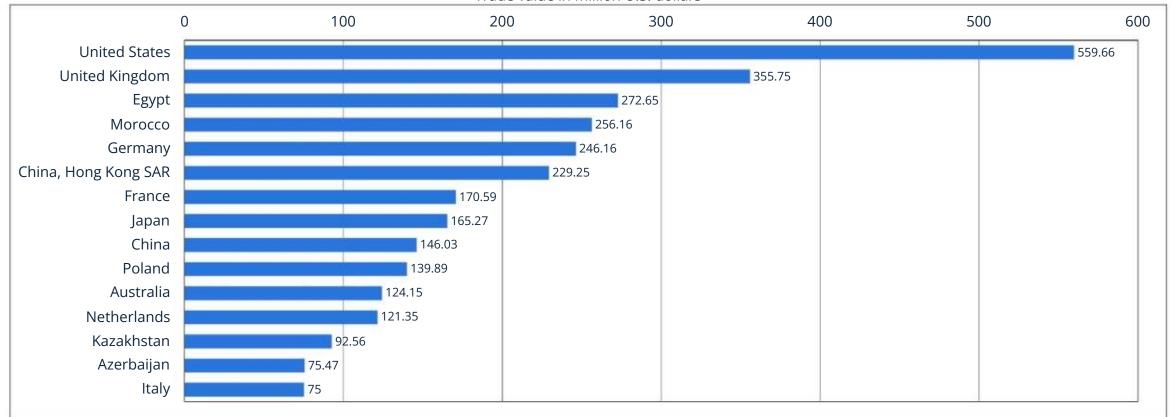


Source(s): UN Comtrade

Leading tea importing countries worldwide in 2022 (in million U.S. dollars)

Leading tea importers worldwide 2022







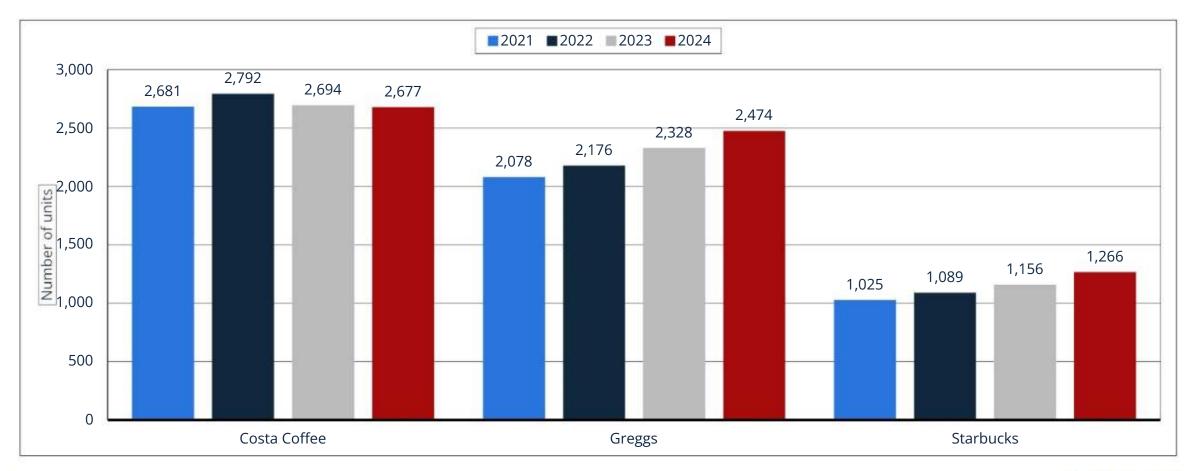
Source(s): UN Comtrade

CHAPTER 02

Key players

Selected leading coffee shop chains in the United Kingdom from 2021 to 2024, by number of units

Selected leading coffee shop chains in the UK 2021-2024, by units

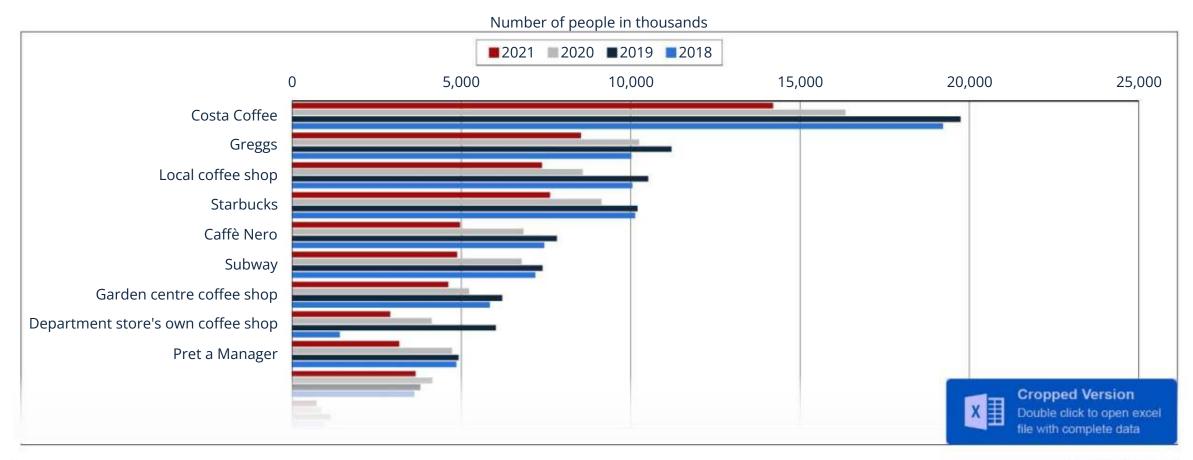




Source(s): Allegra World Coffee Portal

Leading coffee shop and sandwich bar companies ranked by number of users in Great Britain from 2018 to 2021 (in 1,000s)

Leading coffee shop and sandwich bars in Great Britain 2018-2021, by usage





以上内容仅为本文档的试下载部分,为可阅读页数的一半内容。如要下载或阅读全文,请访问: https://d.book118.com/696103230111010201