温馨提示:以下内容均为外文报告原文,请外语不好的可学谨慎打开。

消费电子,智能硬件,工业,农业,自动化,机器人,服务,教育……

#### **INDUSTRIES & MARKETS**

# Organic food market in the U.S.

#### **Table of Contents**

How often U.S. consumers are purchasing organic food 2022-2023

01 Global overview		Consumption of organic beverages in the U.S. 2018-2025
Area of organic farming worldwide 2000-2022	03	Meat purchase preferences in the U.S. 2023, by sales channel
Leading 10 global organic food producing countries 2022, by number of producers	04	Americans who believe that organic agriculture doesn't use pesticide 2024
Worldwide sales of organic foods 1999-2022	<u>05</u>	Reasons for sustainable and health frozen food purchases in the U.S. 2022 & 2023
Global retail sales share of organic food 2022, by region	06	Consumers' definitions of healthy food in the U.S. in 2024
Organic food market: leading countries 2022, based on sales	07	Most commonly bought food products based on labels in the U.S. in 2023
Global retail sales share of organic food 2022, by country	<u>08</u>	
Organic food market: leading countries 2022, based on consumption per capita	09	
02 U.S. overview		
Organic food and non-food sales in the U.S. 2008-2023	<u>11</u>	
U.S. organic food retail sales by category 2023	<u>12</u>	
Growth of organic food and non-food sales in the U.S. 2008-2023	<u>13</u>	
U.S. organic and natural product sales by store type in 2023	<u>14</u>	
Leading organic produce items percentage sales growth U.S. 2023	<u>15</u>	
Organic sales value share of fresh produce market in the U.S. 2023	<u>16</u>	
03 Consumer market		
Most well-known organic food brands in the United States 2023	<u>18</u>	
Change in spending behavior among consumers in the United States 2023	<u>19</u>	

4

#### **CHAPTER 01**

### Global overview

#### Organic farming area worldwide from 2000 to 2022 (in million hectares)

Area of organic farming worldwide 2000-2022



# Leading 10 organic food producing countries worldwide in 2022, by number of producers

Leading 10 global organic food producing countries 2022, by number of producers



Description: In 2022, India was the leading organic food producing country in the world, measured by number of producers. In that year, India had over one million organic food producers, which is more than the number of all organic food producers in the other nine leading countries in the world combined.

Note(s): Worldwide; 2022

Source(s):

#### Worldwide sales of organic food from 1999 to 2022 (in billion U.S. dollars)

Worldwide sales of organic foods 1999-2022



#### Retail sales share of organic food worldwide in 2022, by region

Global retail sales share of organic food 2022, by region



#### Organic food revenue worldwide in 2022, by country (in million euros)


Organic food market: leading countries 2022, based on sales



Description: In 2022, the United States generated the largest revenue of organic food in the world with approximately 58.5 billion euros. By contrast, the United Kingdom had a revenue of approximately 3.4 billion euros. Note(s): Europe, United States; 2022 Source(s):


#### Retail sales share of organic food worldwide in 2022, by country

Global retail sales share of organic food 2022, by country



### The leading 10 countries with the highest organic food per capita consumption in 2022 (in euros)

Organic food market: leading countries 2022, based on consumption per capita



**Description:** Denmark and Switzerland had the highest per capita consumption of organic food of any country in the world in 2022. That year, the average Swiss and Danish consumer purchased around 437 and 365 euros of organic food, respectively. Luxemburg also ranked highly in terms of organic food consumption in that year.


Note(s): Worldwide; 2022

#### **CHAPTER 02**

### U.S. overview

# Organic food and non-food sales in the United States from 2008 to 2023 (in billion U.S. dollars)

Organic food and non-food sales in the U.S. 2008-2023




# Retail sales of organic food in the United States in 2023, by product category (in billion U.S. dollars)

U.S. organic food retail sales by category 2023



### Growth of organic food and non-food sales in the United States from 2008 to 2023

Growth of organic food and non-food sales in the U.S. 2008-2023



以上内容仅为本文档的试下载部分,为可阅读页数的一半内容。如要下载或阅读全文,请访问: <a href="https://d.book118.com/91605004124">https://d.book118.com/91605004124</a>
<a href="mailto:2011001">2011001</a>